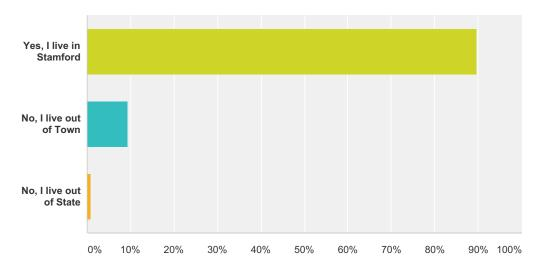
Q1 Do you live in Stamford?

Answered: 340 Skipped: 8



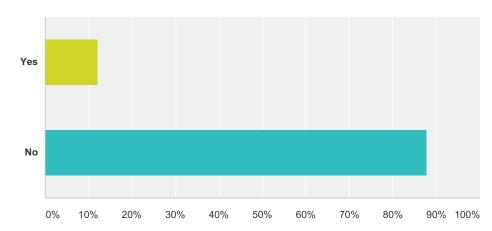
| Answer Choices | Responses | |
|-------------------------|-----------|-----|
| Yes, I live in Stamford | 89.71% | 305 |
| No, I live out of Town | 9.41% | 32 |
| No, I live out of State | 0.88% | 3 |
| Total | | 340 |

Q2 What street do you live on?

Answered: 297 Skipped: 51

Q3 Did you attend the October 28th Public Meeting held at Our Lady Star of the Sea Church?

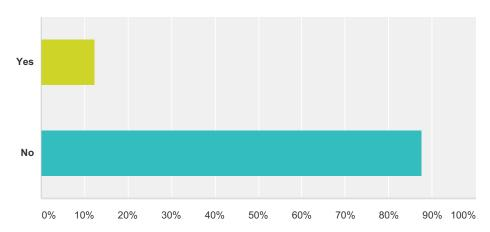




| Answer Choices | Responses | |
|----------------|-----------|-----|
| Yes | 12.16% | 40 |
| No | 87.84% | 289 |
| Total | | 329 |

Q4 Did you attend the June 17th Public Meeting at the Halloween Yacht Club?

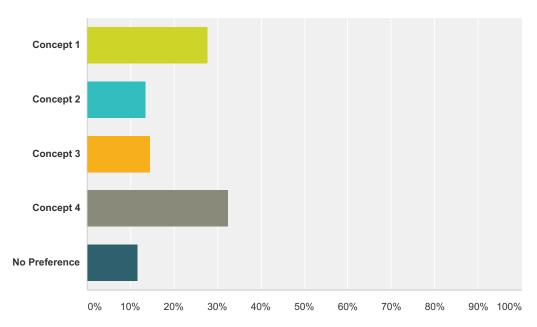




| Answer Choices | Responses | |
|----------------|-----------|-----|
| Yes | 12.31% | 41 |
| No | 87.69% | 292 |
| Total | | 333 |

Q5 Please select the concept you most prefer.

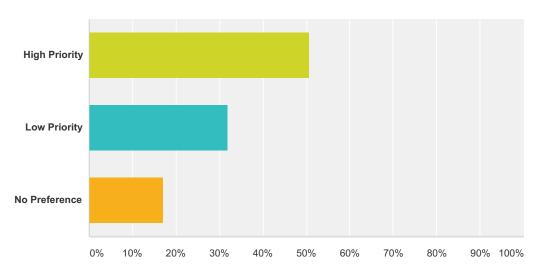




| Answer Choices | Responses | |
|----------------|-----------|-----|
| Concept 1 | 27.67% | 57 |
| Concept 2 | 13.59% | 28 |
| Concept 3 | 14.56% | 30 |
| Concept 4 | 32.52% | 67 |
| No Preference | 11.65% | 24 |
| Total | | 206 |

Q6 Please indicate your priority for the Forestation Concept

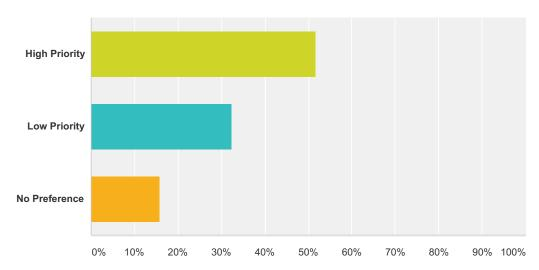




| Answer Choices | Responses | |
|----------------|-----------|-----|
| High Priority | 50.83% | 92 |
| Low Priority | 32.04% | 58 |
| No Preference | 17.13% | 31 |
| Total | | 181 |

Q7 Please indicate your priority for the Habitat Connectivity and Enhancement Concept

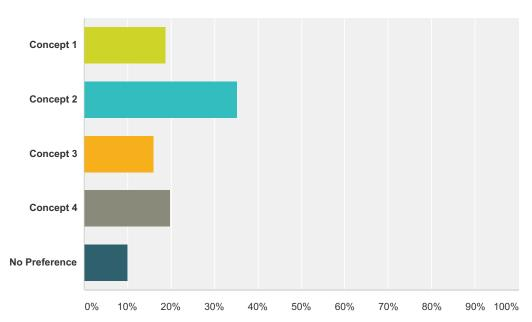
Answered: 201 Skipped: 147



| Answer Choices | Responses |
|----------------|-------------------|
| High Priority | 51.74% 104 |
| Low Priority | 32.34% 65 |
| No Preference | 15.92% 32 |
| Total | 201 |

Q8 Please select the Cummings Beach concept you most prefer.

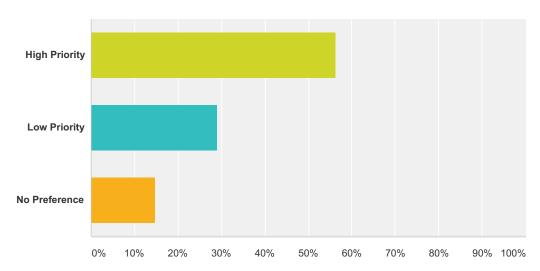




| Answer Choices | Responses | |
|----------------|-----------|-----|
| Concept 1 | 18.78% | 34 |
| Concept 2 | 35.36% | 64 |
| Concept 3 | 16.02% | 29 |
| Concept 4 | 19.89% | 36 |
| No Preference | 9.94% | 18 |
| Total | | 181 |

Q9 Please indicate your priority for the West Beach Promenade Concept

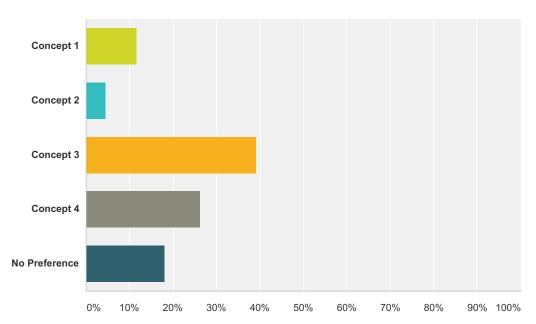




| Answer Choices | Responses | |
|----------------|----------------|-----|
| High Priority | 56.28 % | 103 |
| Low Priority | 28.96% | 53 |
| No Preference | 14.75% | 27 |
| Total | 1 | 183 |

Q10 Please select the Field 4 & 5 concept you most prefer.

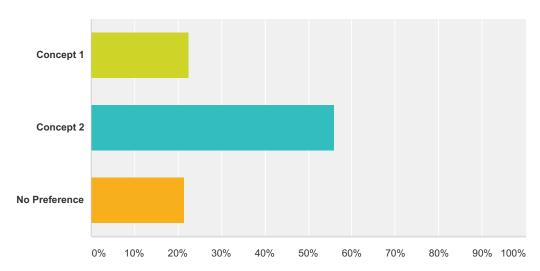
Answered: 171 Skipped: 177



| Answer Choices | Responses | |
|----------------|-----------|-----|
| Concept 1 | 11.70% | 20 |
| Concept 2 | 4.68% | 8 |
| Concept 3 | 39.18% | 67 |
| Concept 4 | 26.32% | 45 |
| No Preference | 18.13% | 31 |
| Total | | 171 |

Q11 Please select the Field 1 & 2 concept you most prefer.

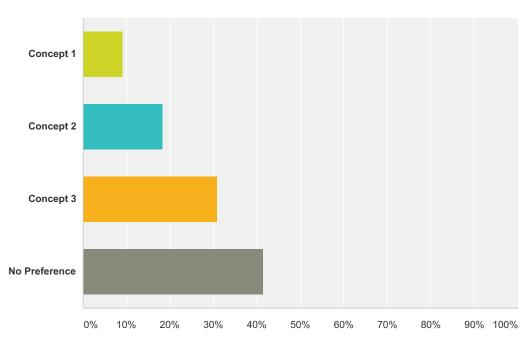




| Answer Choices | Responses | |
|----------------|-----------|-----|
| Concept 1 | 22.62% | 38 |
| Concept 2 | 55.95% | 94 |
| No Preference | 21.43% | 36 |
| Total | | 168 |

Q12 Please select the Marina concept you most prefer.





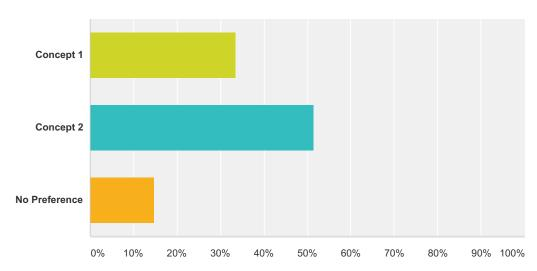
| Answer Choices | Responses |
|----------------|------------------|
| Concept 1 | 9.21% 14 |
| Concept 2 | 18.42% 28 |
| Concept 3 | 30.92% 47 |
| No Preference | 41.45% 63 |
| Total | 152 |

Q13 Please comment on the proposed Restroom Scheme

Answered: 120 Skipped: 228

Q14 Please select the Play Environment concept you most prefer.

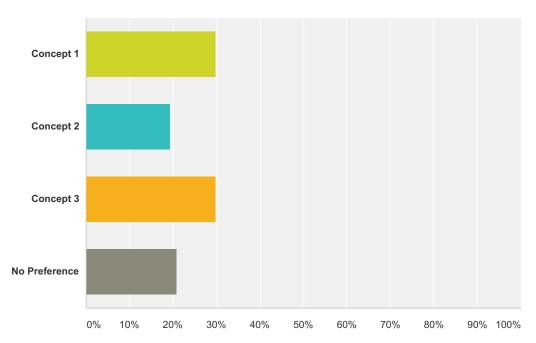




| Answer Choices | Responses | |
|----------------|-----------|-----|
| Concept 1 | 33.55% | 52 |
| Concept 2 | 51.61% | 80 |
| No Preference | 14.84% | 23 |
| Total | | 155 |

Q15 Please select the Destination Play concept you most prefer.





| Answer Choices | Responses |
|----------------|-----------|
| Concept 1 | 29.87% 4 |
| Concept 2 | 19.48% |
| Concept 3 | 29.87% 4 |
| No Preference | 20.78% |
| Total | 15- |